

KL Ceramic

Available Finishes

White ceramic 🖭

■ In Australia, this product is available exclusively through Reece showrooms.

Assembly

KL basin assembly includes:

- Basin
- Stainless steel drainage grate
- Chrome waste
- Chrome locknut

Cleaning

Ceramic - Clean with warm soapy water or non acidic, mild detergent and a soft cloth. Finish by cleaning off detergents with a soft wet cloth and towel dry.

Additional information and recommended fittings

Use a 250 mm wall outlet that uses 5-7 litres per minute. The water must fall at a 90 degree angle, directly down onto the KL vessel. Omvivo outlets are ideal to use with the Omvivo basin collection.

Important

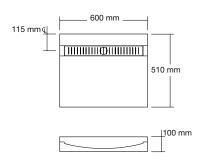
This is not an installation guide.

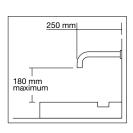
Please contact OMVIVO for technical details.

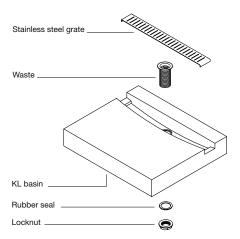
Product specifications are subject to alteration without notice.

©OMVIVO Pty Ltd. 2002.

Assembly









design Omvivo



T: + 61 3 9339 8130 F: + 61 3 9330 8611 info@omvivo.com

www.omvivo.com

