

# Geo Washplane® Caesarstone® Double and Triple

#### Available finishes

Snow Caesarstone® ■

Latte Caesarstone®

Mink Caesarstone® ■

In Australia, this product is available exclusively through Reece showrooms.

### **Assembly**

Washplane® assembly includes:

- Washplane® Top
- Stainless steel cantilever brackets
- Zinc plated steel mounting frame
- Stainless steel tray
- Stainless steel removable drainer
- Stainless steel facia
- Location saddles

## Cleaning

Caesarstone® - Clean with a mild detergent and soft cloth. For stubborn stains a non scratch or delicate scrub pad can be

used with a mild detergent. Finish by cleaning off detergents with a soft wet cloth and towel dry. Caesarstone® does not need sealing or waxing and is virtually maintenance free.

#### Additional information and recommended fittings

Use a 200 mm wall outlet for all Washplanes with the exception of the 800 single Washplane® which requires a 150 mm wall outlet. Select an outlet that uses 5-7 litres per minute with the water falling at a 90 degree angle directly onto the Washplane®. The Omvivo wall outlets are ideal to use with a Washplane®. A cavity wall is needed to house the hardware and plumbing.

## \*Recommended triple dimensions

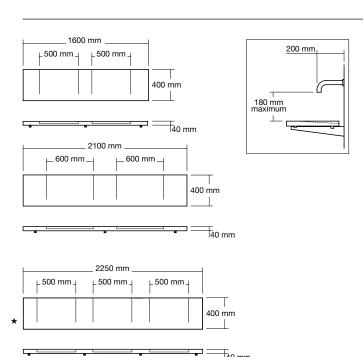
Triple Washplanes are made to order, please contact Omvivo to discuss your requirements.

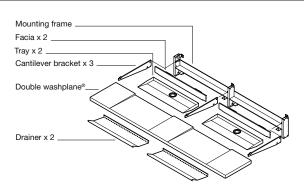
#### Important

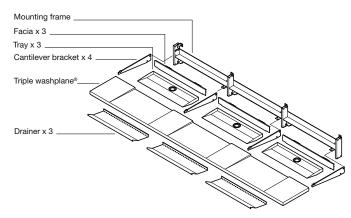
This is not an installation guide.
Please contact OMVIVO for technical details.
Product specifications are subject to alteration without notice.

©OMVIVO Pty Ltd. 1997.

# Assembly











design Omvivo



Omvivo Pty Ltd Schiavello Complex 1 Sharps Road Tullamarine Victoria Australia 3043

T: + 61 3 9339 8130 F: + 61 3 9330 8611 info@omvivo.com

www.omvivo.com