



Geo Washplane® Caesarstone® Single

Available finishes

Snow Caesarstone® ■ Latte Caesarstone® ■

Mink Caesarstone® ■

In Australia, this product is available exclusively through Reece showrooms.

Assembly

Washplane® assembly includes:

- Washplane® Top
- Stainless steel cantilever brackets
- Zinc plated steel mounting frame
- Stainless steel tray
- Stainless steel removable drainer
- Stainless steel facia
- Location saddles

Cleaning

Caesarstone® - Clean with a mild detergent and soft cloth. For stubborn stains a non scratch or delicate scrub pad can be used with a mild detergent. Finish by cleaning off detergents with a soft wet cloth and towel dry. Caesarstone® does not need sealing or waxing and is virtually maintenance free.

Additional information and recommended fittings

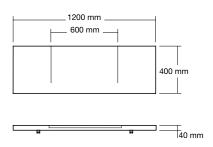
Use a 200 mm wall outlet for all Washplanes with the exception of the 800 single Washplane® which requires a 150 mm wall outlet. Select an outlet that uses 5-7 litres per minute with the water falling at a 90 degree angle directly onto the Washplane®. The Omvivo wall outlets are ideal to use with a Washplane®. A cavity wall is needed to house the hardware and plumbing.

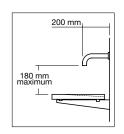
Important

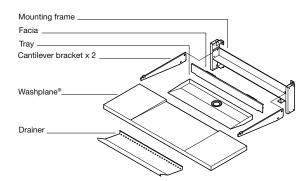
This is not an installation guide.
Please contact OMVIVO for technical details.
Product specifications are subject to alteration without notice.

©OMVIVO Pty Ltd. 1997.

Assembly









design Omvivo



www.omvivo.com

